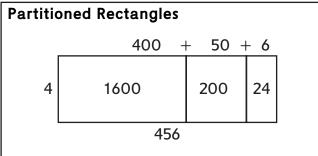

# **Multidigit Multiplication**

In Unit 4 your child will multiply multidigit numbers using **extended multiplication facts**, **partial-products multiplication**, and **lattice multiplication**. Throughout the unit, students use these methods to solve real-life multistep multiplication number stories.

The unit begins with extended multiplication facts. Knowing that 5\*3=15 helps students see that 50\*3=150; 500\*3=1,500; and so on. Working with extended facts gives students the ability to multiply larger numbers with ease.

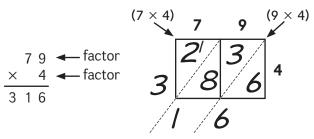
Students also learn the partial-products multiplication method in which the value of each digit in one factor is multiplied by the value of each digit in the other factor. They partition a rectangle into smaller parts to help them understand how the method works. The example below shows how to use partial-products multiplication to find 456 \* 4.





To practice multiplying 2-digit numbers using partial-products multiplication, students play a game called *Multiplication Wrestling*.

Finally, students are introduced to the lattice multiplication method: The lattice method breaks down the numbers into place values, allowing students to work with smaller numbers while solving a multidigit multiplication problem. It is an efficient method, often taking no more time than other methods.



In this unit, students apply their understanding of multidigit multiplication to solve conversion problems involving liters and milliliters and grams and kilograms. They also find the area of rectilinear figures.

Please keep this Family Letter for reference as your child works through Unit 4.

# Copyright © McGraw-Hill Education. Permission is granted to reproduce for classroom us

# **Vocabulary**

Important terms in Unit 4:

adjacent Next to, or adjoining.

**decompose** To "break apart" numbers into friendlier numbers.

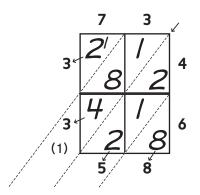
**Distributive Property** A rule saying that if a, b, and c are real numbers, then: a\*(b+c) = (a\*b) + (a\*c).

**extended multiplication facts** Multiplication facts involving multiples of 10, 100, and so on. For example, 400 \* 6 = 2,400 and 20 \* 30 = 600 are extended multiplication facts.

**gram** (g) A unit of mass in the metric system. There are about 454 grams in 1 pound.

kilogram (kg) 1,000 grams.

**lattice multiplication** A way to multiply multidigit numbers. *For example:* 



**liter** (L) A unit of capacity in the metric system. It is equivalent to a little more than one quart.

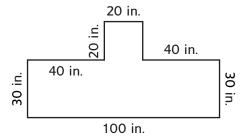
**mass** The measure of the amount of matter in an object.

**milliliter (mL)**  $\frac{1}{1000}$  of a liter.

partial-products multiplication A way to multiply in which the value of each digit in one factor is multiplied by the value of each digit in the other factor. The final product is the sum of the partial products. For example:

**partition** (in partial-products multiplication) A technique that uses the Distributive Property to break up a large rectangle into smaller rectangles in order to find the area more easily in parts.

**rectilinear figure** A single figure formed by combining multiple adjacent rectangles.



# **Do-Anytime Activities**

To work with your child on concepts taught in this unit, try these activities:

- **1.** Practice extended multiplication facts such as 50 \* 40 =\_\_\_\_.
- 2. Collect three to five cans and bottles from the kitchen. Put them on the table and ask your child to order them, without looking at the labels, based on the amount of liquid each container can hold and/or their mass. Ask your child to estimate both. Check the results together by looking at the labels.
- **3.** Pose a multiplication problem and ask your child to solve it using a method of his or her choice. Have your child explain to you or someone else at home what he or she did to complete the problem.

# Copyright @ McGraw-Hill Education. Permission is granted to reproduce for classroom use.

# **Building Skills through Games**

In this unit your child will play the following game to develop his or her understanding of multiplication. For detailed instructions, see the *Student Reference Book*.

Multiplication Wrestling See Student Reference Book, page 267.

The game provides practice with multiplication of 2-digit numbers by 2-digit numbers.

# As You Help Your Child with Homework

As your child brings assignments home, you may want to go over instructions together, clarifying them as necessary. The answers listed below will guide you through the Home Links for this unit.

### Home Link 4-1

- **1.** 560; 3,200; 630; 3,600
- **3.** 450; 200; 63,000; 28,000
- **5.** 9; 240; 700; 6,300
- 7. Answers vary.
- **9.** 1,190
- **11.** 13,303

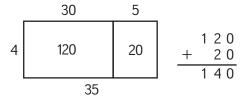
### Home Link 4-2

Number models are sample answers.

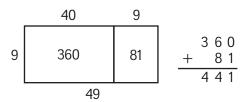
- 1. (20 \* 30) (10 \* 30) = 300; 330; Answers vary.
- 3. 30 \* 50 = 1,500; 30 \* 40 = 1,200; 1,500 1,200 = 300; 496; Answers vary.
- **5.** 1,410,000

### Home Link 4-3

1. 140; Sample answer:



3. 441; Sample answer:



- **5.** 2,956
- **7.** 2,559

### Home Link 4-4

- **1.** 8,000; 15,000; 20,000; 25,000
- **3.** 122,000 mL
- **5.** 14,445
- **7.** 62,341

### Home Link 4-5

- 1. Sample answer: Four calculators fit in a layer. The box is 5 cm tall, so there are 5 layers of calculators. The box fits 4 calculators \* 5, which is 20 calculators in all.
- **3.** 108

**5.** 129

### Home Link 4-6

**5.** 2 [1,000,000s] + 5 [100,000s] + 9 [10,000s] + 9 [1,000s] + 2 [1s]

### Home Link 4-7

- **1.** 25; 50,000; 75,000; 100
- **3.** 237,000; 98,000; 485; 920,000
- **5.** 63,000 grams
- **7.** 396
- **9.** 294

### Home Link 4-8

- **1.** \$478
- **3.** \$55
- **5.** 1, 3, 7, 21
- **7.** 1, 2, 3, 4, 6, 9, 12, 18, 36

### Home Link 4-9

**1.** 1,748

- **3.** 65 \* 22 = t; 1,430 trees
- **5.** 185

**7.** 1.992

## Home Link 4-10

- **1.** 42; 420; 420; 4,200; 4,200; 42,000
- **3.** 32; 320; 320; 3,200; 3,200; 32,000
- **5.** 6; 6; 60; 9; 900; 9,000
- **7.** 2,139
- **9.** 32,632

# Home Link 4-11

- 1. 18 \* 27 = 486; 486 square units
- 3. Sample answer: 100 \* 30 = 3,000; 20 \* 20 = 400; 3,000 + 400 = 3,400; 3,400 square inches
- **5.** 1, 2, 31, 62
- **7.** 1, 5, 11, 55

### Home Link 4-12

Sample number models:

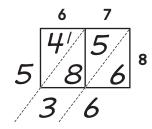
1. (10\*7)\*2 = 140; (5\*7)\*2 = 70;140 + 70 = 210 stickers;

$$(8*7)*2 = x$$
;  $(5*7)*2 = y$ ;  $112 + 70 = s$ ;  $182$  stickers

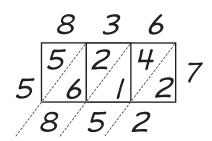
- **3.** 1 and 50, 2 and 25, 5 and 10
- **5.** 1 and 85, 5 and 17

### Home Link 4-13

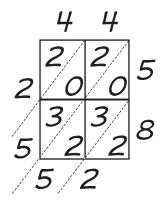
**1.** 536



**2.** 5,852



**4.** 2.552



**6.** 616

**8.** 356